MINUTES OF THE DIVERSITY BUSINESS ENTERPRISE & PROCUREMENT COMMITTEE MEETING OF THE CONVENTION CENTER AUTHORITY OF THE METROPOLITAN GOVERNMENT OF NASHVILLE & DAVIDSON COUNTY

The Diversity Business Enterprise (DBE) & Procurement Committee of the Convention Center Authority of the Metropolitan Government of Nashville and Davidson County (CCA) met on October 25, 2012 at 9:06 a.m., in Room 211 at the Nashville Convention Center, Nashville, Tennessee.

DBE & PROCUREMENT COMMITTEE MEMBERS PRESENT: Francis Guess and Willie McDonald

DBE & PROCUREMENT COMMITTEE MEMBERS NOT PRESENT: Vonda McDaniel and Leo Waters

OTHERS PRESENT: Charles Robert Bone, Barbara Solari, Roxianne Bethune, Patrick Holcombe, Kristen Heggie, Gary Schalmo, Mark Sturtevant, Sharon Hurt, Stephanie Harris, and Ryan Johnson

Willie McDonald opened the meeting and noted there was not a quorum present and that any information presented would be for informational purposes only.

Roxianne Bethune reviewed the quarterly DBE reports and there was discussion. (Attachment #1) Ms. Bethune also presented the quarterly Omni DBE reports. (Attachment #2) There was discussion.

With no additional business a motion was made to adjourn, with no objection the DBE & Procurement Committee of the CCA adjourned at 9:35 a.m.

Respectfully submitted,

Mark Sturtevant Project Manager Music City Center

Approved:

Willie McDonald, Committee Member CCA DBE & Procurement Committee Meeting Minutes of October 25, 2012

MUSIC CITY CENTER

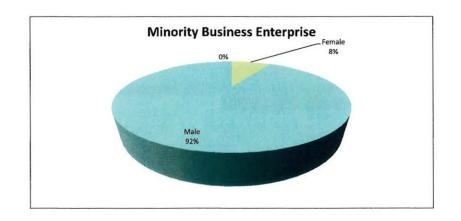
DBE PARTICIPATION

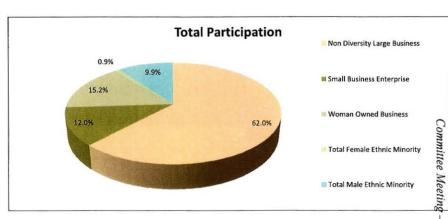


3rd Quarter 2012

																GRAND TOTAL	
							TOTAL MIN	ORITY BUSINE	SS ENTERPR	ISE		TOTAL DBE PARTICIPATION OTHER DBE				Non Diversity	GRAND
		THNIC MINORI	TY MALE ON	NLY			ETHNIC	MINORITY FEM	ALE ONLY						THE RESERVE		
African American	Hispanic	Asian Pacific	Native American	Hasidic Jews	Total Male Ethnic Minority	African American	Hispanic Female	Asian Pacific	Native American	Total Female Ethnic Minority	Total Minority Business Enterprise	Woman Owned Business	Small Business Enterprise	Total Other DBE	Total DBE Participation	Large Business	TOTAL
\$2,064,231	\$1,890	\$177,328	\$66,864	\$0	\$2,310,313	\$24,199	\$183,950	\$0	\$0	\$208,149	\$2,518,462	\$3,559,650	\$2,813,956	\$6,373,606	\$8,892,068	\$14,521,827	\$23,413,894
Percentage of	Minority Bu	siness Enterpris	е		91.7%					8.3%	100%	Herri Tes	nkania i				
Percentage of	All DBE Part	icipation			26.0%					2.3%	28.3%			71.7%	100%		
Percentage of	Grand Total				9.87%					0.89%	10.8%	15.2%	12.0%	27.2%	38.0%	62.0%	100%

DBE PARTICIPATION SUMMARY	% OF TOTAL
MINORITY OWNED BUSINESSES	10.8%
WOMEN OWNED BUSINESSES	15.2%
SMALL BUSINESS ENTEPRISE	12.0%
TOTAL	38.0%





MUSIC CITY CENTER

DBE PARTICIPATION

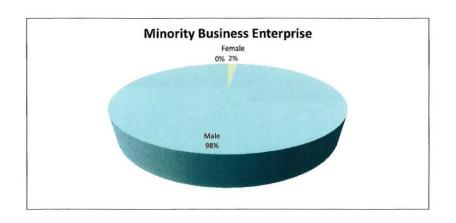


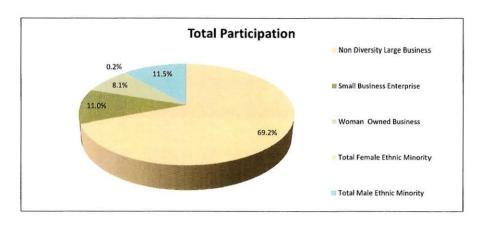
PROJECT TO DATE

As of 9/30/2012

															WITHER DAY	GRAND TOTAL	
		THNIC MINOR	ITY MALE ON	IIV	107.37		THE RESERVE TO SHEET WHEN THE PARTY OF THE P	RITY BUSINES		ISE		TOTAL	OTHER DBE				GRAND
African American	Hispanic	Asian Pacific	Native	Hasidic Jews	Total Male Ethnic Minority	African American	Hispanic Female	Asian Pacific	Native American	Total Female Ethnic Minority	Total Minority Business Enterprise	Woman Owned Business	Woman Small Owned Business Total Other		Total DBE Participation	Non Diversity Large Business	TOTAL
\$42,084,416	\$87,135	\$2,716,839	\$285,000	\$0	\$45,173,390	\$681,950	\$235,630	\$0	\$0	\$917,580	\$46,090,970	\$31,954,691	\$43,448,201	\$75,402,892	\$121,493,862	\$272,356,837	\$393,850,700
Percentage of	Minority Bu	siness Enterpri	se		98.0%					2.0%	100%						
Percentage of	All DBE Part	icipation			37.2%					0.8%	37.9%			62.1%	100%		
Percentage of	Grand Total				11.5%					0.2%	11.7%	8.1%	11.0%	19.1%	30.8%	69.2%	100%

DBE PARTICIPATION SUMMARY	% OF TOTAL	# OF COMPANIES
MINORITY OWNED BUSINESSES	11.7%	47
WOMEN OWNED BUSINESSES	8.1%	38
SMALL BUSINESS ENTERPRISE	11.0%	44
TOTAL	30.8%	129





DBE PARTCIPATION VENDORS

3rd Quarter 2012

SBE - 12.0%

MBE - 10.7%

WBE - 15.0%

Alexander Metals

Guardian Auto
Sprinkler

Nashville High Lift

John W. McDougall

S.J. Morse 1

Alpha Insulation

Harmony

Sunago Builders 🛧

Universal Electronics

CGI Electric 1

Reed Landscaping 🛧

Note: Contractors highlighted for receiving the bulk of the DBE dollars for 3rd Quarter 2012 (blue arrows indicate vendors receiving at least \$200,000 and above, red arrows indicate \$1M and above).

OMNI HOTEL - NASHVILLE

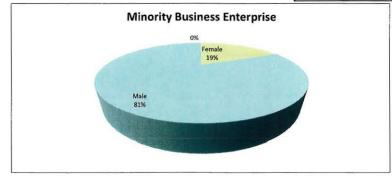
DBE PARTICIPATION

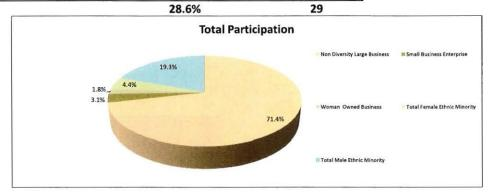


PROJECT TO DATE AS OF 09/30/2012

																GRAND TOTAL	
						gleson (d	NEW TO STANDARD THE	RITY BUSINES	DESCRIPTION OF THE PERSON	ISE		TOTAL DBE PA					
		ETHNIC MINOR	ITY MALE ON	LY			ETHNIC N	MINORITY FEM	ALE ONLY		a process on the	OTHER	OTHER DBE			Non Diversity	GRAND
African American	Hispanic	Asian Pacific	Native American	Hasidic Jews	Total Male Ethnic Minority	African American	Hispanic Female	Asian Pacific	Native American	Total Female Ethnic Minority	Total Minority Business Enterprise	Woman Owned Business	Small Business Enterprise	Total Other DBE	Total DBE Participation	Large Business	TOTAL
\$15,238,021	\$0	\$0	\$0	\$0	\$15,238,021	\$0	\$3,495,143	\$0	\$0	\$3,495,143	\$18,733,164	\$1,451,343	\$2,476,616	\$3,927,959	\$22,661,124	\$56,472,847	\$79,133,971
Percentage of N	inority Busin	ness Enterprise			81.3%					18.7%	100%				47.5		
Percentage of A	II DBE Partic	ipation			67.2%					15.4%	82.7%			17.3%	100%		
Percentage of G	rand Total				19.3%					4.4%	23.7%	1.8%	3.1%	5.0%	28.6%	71.4%	100%

DBE PARTICIPATION SUMMARY	% OF TOTAL	# OF COMPANIES
MINORITY OWNED BUSINESSES	23.7%	12
WOMEN OWNED BUSINESSES	1.8%	9
SMALL BUSINESS ENTERPRISE	3.1%	8





OMNI NASHVILLE HOTEL & CMHF EXPANSION

LOCAL PARTICIPATION

PROJECT TO DATE AS OF 09/30/2012

Total Local	Non-Local	GRAND TOTAL
\$51,001,510	\$28,380,053	\$79,381,563
64.2%	35.8%	100%

TOTAL LOCAL PARTICIPATION	64.2%	E2
TOTAL LOCAL PARTICIPATION	04.2%	33

